OKALOOSA COUNTY, FLORIDA COUNTY OFFICIALS

County Commissioners

Wayne Harris District I

Carolyn Ketchel District II

Nathan Boyles District III

Trey Goodwin District IV

Kelly Windes District V

Other Elected Officials

J.D. Peacock Clerk of Court and Comptroller

Larry Ashley Sheriff

Benjamin F. Anderson Tax Collector

Timothy "Pete" Smith Property Appraiser

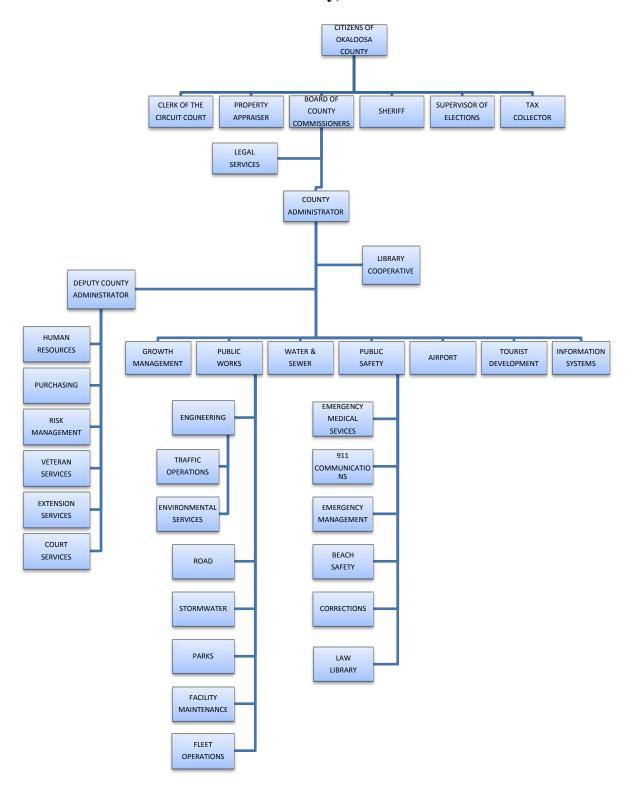
Paul Lux Supervisor of Elections

Other Officials

John Hofstad County Administrator

Greg Stewart County Attorney

Board of County Commissioners Okaloosa County, Florida



MILLAGE PROCESS SCHEDULE Fiscal Year 2016

ACTION

July 1, 2015	Property Appraiser certifies the taxable value to taxing authorities ("Day 1" of Schedule)
	Budget Officer delivers a tentative budget to the Board of County Commissioners (BCC)
July 15 - Aug 11	BCC conducts budget workshops and adjusts budgets as they deem necessary
By August 4, 2015	Taxing authorities advise the Property Appraiser of: (1) Prior year millage rate (2) Current year proposed millage rate (3) Current year rolled-back rate (4) Date, time, and meeting place of the tentative budget hearing
By August 24, 2015	Last day for Property Appraiser to mail Notices of Proposed Property Taxes (TRIM Notice) to taxpayers (includes public hearing information)
September 3, 2015	Public Hearing by BCC to receive citizen input and answer questions concerning the adoption of the tentative budget and proposed millage rate. (Crestview - Crestview Courthouse - 6:00 p. m.)
Sep 9 - Sep 13	Advertisement of proposed budget and notice of public hearing at which Board intends to adopt a final millage rate and final budget.
September 15, 2015	Public Hearing by BCC to receive citizen input and answer questions concerning the adoption of the final millage rate and final budget. (County Administration Building -5:01 p. m.)
Sep 23 - Oct 10	Value Adjustment Board convenes to hear petitions
October 1, 2015	Fiscal Year begins

GENERAL INFORMATION

<u>County-Wide Gross Taxable Value</u> - The value, as determined by the Property Appraiser, of the nonexempt property in the county, both incorporated and unincorporated areas.

<u>Millage Rate</u> - A levy by a taxing authority, expressed in dollars per thousand dollars of nonexempt property value.

<u>Rolled-Back Rate</u> - A millage rate that would generate the same amount of tax dollars as the prior year (excludes new construction from the computation).

<u>Fund Accounting Systems</u> - Governmental accounting systems are organized and operated on a fund basis. A fund is a fiscal and accounting entity with a self-balancing set of accounts recording cash and other financial resources, together with all related liabilities and balances, which are segregated for the purpose of carrying on specific activities or attaining certain objectives in accordance with special regulations, restrictions, or

<u>General Fund</u> - The County's General Fund is used to account for all financial resources except those required to be accounted for in another fund. This fund includes general governmental activities not accounted or reported in another fund. All constitutional officers receive appropriations from this fund.

<u>Special Revenue Funds</u> - Special revenue funds are used to account for specific revenues that are legally restricted to expenditures for particular purposes. County special revenue funds which are partially funded by ad valorem taxes are; County Health Department and Unincorporated County Parks.

<u>County Transportation Trust Fund</u> - This fund is a special revenue fund which accounts for the County Engineering, Road Operations, Road Construction, Stormwater and Traffic Signal Maintenance Departments.

<u>County Public Health Fund</u> - This is a special revenue fund which accounts for the appropriation for the County Health Department, any balances from prior years and certain capital outlay for the County Health

<u>Debt Service Funds</u> - Debt Service funds are used to account for debt service payments, as well as any accumulation of resources in anticipation of future principal and interest requirements. Okaloosa has one debt service fund which is made up of the 2009 Sales Tax Revenue Bonds for the construction of the new judicial center complex, 2011 Revenue Bond to finance the Brackin Building purchase, 2013 private back loan for joint beach renourishment project and 2014 County buildings bonds for County Administration Building, Sheriff Building and Crestview Courthouse.

<u>Capital Projects Funds</u> - Capital projects funds are used to account for the general government's major capital acquisition and construction activities. The County has the Capital Outlay Fund that accounts for all major capital and construction activities of the government, excluding road activities and the Road and Bridge Construction Fund which accounts for the road construction activities.

GENERAL INFORMATION

<u>Enterprise Funds</u> - These funds account for operations that are financed and operated in a manner similar to private business enterprises where the intent of the governing body is that the costs (expense, including depreciation) of providing goods or services to the general public on a continuing basis be finance or recovered primarily through user charges; or where the governing body has decided that periodic determination of revenues earned, expenses incurred, and/or net income is appropriate for capital maintenance, public policy, management control, accountability, or other purposes. The County operates Water & Sewer, Airport, Solid Waste, Inspection and Emergency Medical Services enterprise activities.

<u>Emergency Medical Services (EMS) Fund</u> - This is an enterprise fund which accounts for the provisions of emergency medical services to Okaloosa residents as well as county visitors. It is funded through user charges and ad valorem tax evenues levied for that purpose.

<u>Internal Service Funds</u> - Internal Service funds are used to account more efficiently for the general government's centralized intragovernmental activities. The County accounts for it's Self Insurance and Fleet Maintenance programs as internal service funds.

<u>Taxing Authorities</u> - The local governments, special districts and the County District School Boards, which are authorized by law to levy taxes to support their operations. Taxing authorities in the county include the Board of County Commissioners, the School Board, municipalities, and special districts. Each taxing authority levies its own taxes and establishes its own budget, consistent with Florida Statutes and administrative rules established by state agencies. This budget is solely that of the Board of County Commissioners and excludes those of the other taxing authorities.

<u>Tax Increases</u> - Tax increases on individual parcels from one year to the next are caused by an increase of a millage levy by a taxing authority, or by an increase in valuation by the Property Appraiser, or by both. Countywide increases are caused by action of the taxing authorities and are measured from the roll-back rate.

Reviews, Workshops and Public Hearings - The County Administrator held a series of budget reviews with all activities represented in the County budget to ensure that presented budget proposals were justified and necessary to provide services desired by county citizens. The Board of County Commissioners and the County Administrator are conducting a series of workshops in an effort to pare proposed budgets and thereby evaluate levels of ad valorem tax levy, which must be shouldered by county citizens. At these workshops the commissioners attempt to reduce proposed budgets and/or find other funding sources in an effort to reduce the requirement for ad valorem taxes and at the same time provide the necessary services required and desired by citizens.

Public hearings will be conducted on <u>September 3, 2015</u> in Crestview and <u>September 15, 2015</u> in Shalimar to receive public input regarding proposed budgets and to explain reasons for increases.

COUNTY ANNUAL BUDGET-STATUTORY GUIDANCE

<u>F.S.S.</u> 129.01(1)	ACTION A budget shall be prepared, approved, adopted, and executed as prescribed in this chapter for each fiscal year. At a minimum, the budget must show for each fund, as required by law and sound financial practices, budgeted revenues and expenditures by organizational unit which are at least at the level of detail required for the annual financial report under s. 218.32(1).
129.03(1)	Property Appraiser certification by July 1, pursuant to s. 200.065.
129.03(2)	On or before June 1 of each year, the sheriff, the clerk of the circuit court and county comptroller, the tax collector subject to a resolution entered into pursuant to s. 145.022(1), and the supervisor of elections shall each submit to the board of county commissioners a tentative budget for their respective offices for the ensuing fiscal year.
129.03(3)	The county budget officer, after tentatively ascertaining the proposed fiscal policies of the board for the next fiscal year, shall prepare and present to the board a tentative budget for the next fiscal year for each of the funds provided in this chapter, including all estimated receipts, taxes to be levied, and balances expected to be brought forward and all estimated expenditures, reserves, and balances to be carried over at the end of the year.
129.03(3)(a)	The board of county commissioners shall receive and examine the tentative budget for each fund and, subject to the notice and hearing requirements of s. 200.065, shall require such changes to be made as it deems necessary, provided the budget remains in balance.
129.03(3)(b)	The board shall cause this summary statement to be advertised one time in a newspaper of general circulation published in the county, or by posting at the courthouse door if there is no such newspaper, and the advertisement must appear adjacent to the advertisement required pursuant to s. 200.065.
129.03(3)(c)	The board shall hold public hearings to adopt tentative and final budgets pursuant to s. 200.065.
195.087(1)(a)	On or before June 1 of each year, every property appraiser, regardless of the form of county government, shall submit to the Department of Revenue a budget for the operation of the property appraiser's office for the ensuing fiscal year beginning October 1. The property appraiser shall submit his or her budget in the manner and form required by the department. A copy of such budget shall be furnished at the same time to the board of county commissioners. The department shall, upon proper notice to the county commission and property appraiser, review the budget request and may amend or change the budget request as it deems necessary, in order that the budget be neither inadequate nor excessive. On or before July 15, the department shall notify the property appraiser and the board of county commissioners of its tentative budget amendments and changes. Prior to August 15, the property appraiser and the board of county commissioners may submit additional information or testimony to the department respecting the budget. On or before August 15, the department shall make its final budget amendments or changes to the budget and shall provide notice thereof to the property appraiser and board of county commissioners.

COUNTY ANNUAL BUDGET-STATUTORY GUIDANCE

195.087(1)(b)	The Governor and Cabinet, sitting as the Administration Commission, may hear appeals from the final action of the department upon a written request being filed by the property appraiser or the presiding officer of the county commission no later than 15 days after the conclusion of the hearing held pursuant to s. 200.065(2)(d).
195.087(2)	On or before August 1 of each year, each tax collector, regardless of the form of county government, shall submit to the Department of Revenue a budget for the operation of the tax collector's office for the ensuing fiscal year, in the manner and form prescribed by the department. A copy of such budget shall be furnished at the same time to the board of county commissioners.
<u>196.151</u>	Between March 1 and July 1 each year, the Property Appraiser shall either approve exemption requests or deny and immediately notify applicants.
<u>193.023</u>	The property appraiser shall complete his or her assessment of the value of all property no later than July 1 of each year.
200.065(1)	Upon completion of the assessment of all property pursuant to s. 193.023, the property appraiser shall certify to each taxing authority the taxable value within the jurisdiction of the taxing authority.
200.065(2)(a)	Upon preparation of a tentative budget, but prior to adoption thereof, each taxing authority shall compute a proposed millage rate necessary to fund the tentative budget other than the portion of the budget to be funded from sources other than ad valorem taxes.
200.011(1)	The county commissioners shall determine the amount to be raised for all county purposes, except for county school purposes, and shall enter upon their minutes the rates to be levied for each fund respectively, together with the rates certified to be levied by the board of county commissioners for use of the county, special taxing district, board, agency, or other taxing unit within the county for which the board of county commissioners is required by law to levy taxes.
200.065(2)(b)	 Within 35 days of certification of value each taxing authority shall advise the property appraiser (1) Proposed millage rate (2) Rolled-Back Rate (3) Date, time, and place of public hearings to consider proposed millage rate and tentative budget
	The Property Appraiser must mail notices with the above information from all taxing authorities no later than 55 days after certification

200.065(2)(c) Between 65 and 80 days after certification - public hearing to consider proposed millage rate and tentative budget.

During hearing -

- (1) Amend the tentative budget as deemed appropriate.
- (2) Adopt the amended tentative budget.
- (3) Recomputed proposed millage and publicly announce percent, if any, by which the

COUNTY ANNUAL BUDGET-STATUTORY GUIDANCE

200.065(2)(d)

Within 15 days of the meeting adopting the tentative budget, (2)(c), the Board will advertise intent to finally adopt a millage rate and budget (as prescribed by 200.065(3)). 2 days nor more than 5 days after advertisement, the final hearing will be held.

During final hearing -

- (1) Amend adopted tentative budget as deemed appropriate.
- (2) Adopt a final budget.
- (3) Publicly announce the rolled-back millage rate, the percentage millage increase, and the millage rate to be levied prior to adoption of the millage levy resolution or ordinance.
- (4) Adopt a resolution stating millage rate and percent, if any, by which the millage rate exceeds the rolled-back rate.
- (5) Numbers (2) and (4) require separate motions

The millage rate set by the final hearing shall in no event be higher than that set at the tentative hearing. If the rate set at the tentative hearing is higher that that certified to the Appraiser, (2)(b), first-class mail notices must be sent to each taxpayer.

200.065(2)(c-e)

During hearings -

- (1) Discuss:
 - (a) Percentage increase in millage over rolled-back rate and the specific purposes for which ad valorem tax revenue are being increased.
 - (b) Explain reasons for proposed increase over the rolled-back rate.
- (2) Millage rates at these hearings will be adopted prior to adopting budgets.
- (3) Hearings will be held after 5:00 p.m. on weekdays, or on Saturdays.

200.065(4)

Board will certify by resolution to the Property Appraiser what actions were taken in the final hearing.

200.065 & 200.068

BCC will complete and furnish to the Department of Revenue within 30 days of the final hearing a completed millage process package.

Millage Process package includes:

- (1) Copy of resolution
- (2) Copy of certification of value showing rolled-back rate millage and proposed millage rates.
- (3) Copy of advertisement pursuant to 200.065(3)

194.032(1)(a)

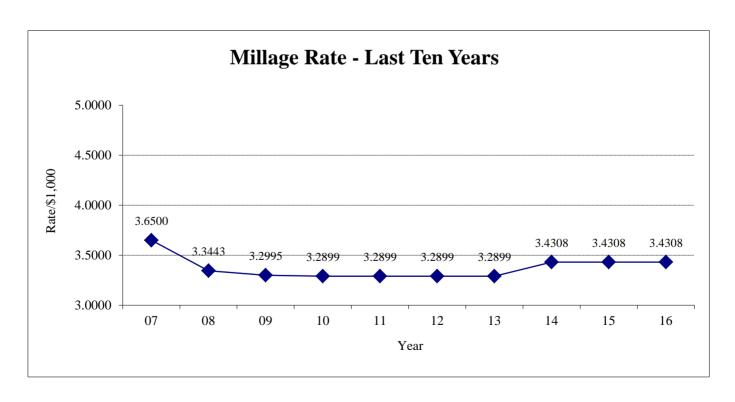
The Value Adjustment Board appointed under the provisions of Section 194.015 will convene between 30 and 60 days after mailing of notices of proposed property taxes, to consider petitions for deceased assessments and denied exemptions.

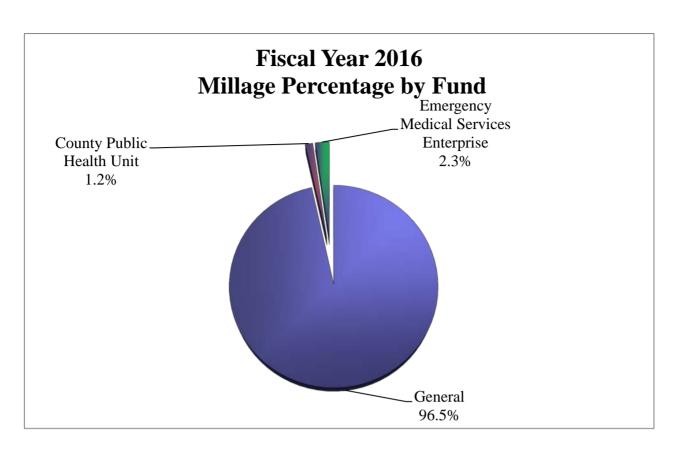
Millage

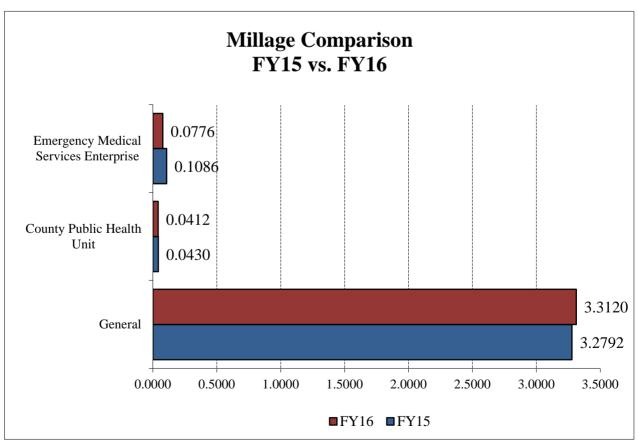
County-Wide Gross Certified Taxable Value Unincorporated MSTU Gross Certified Taxable Value Current Millage Rate Proposed Millage Rate Rolled-Back Rate (County-Wide) Rolled-Back Rate (Aggregate) Prior Year Maximum Millage Limitation (DR420-MMP line 13) Adopted Tentative Rate Certified to Appraiser for Notices of Proposed Property Taxes Approved Millage Rate Millage Required to Fund Proposed Budgets County-Wide		\$15,039,8 \$7,103,8	per \$1000 per \$1000 per \$1000 per \$1000 per \$1000 per \$1000 per \$1000 per \$1000
FUND	MILLAGE		TAXES @ 96%
General	3.3120	per \$1000	47,819,742
County Public Health Unit	0.0412	•	594,661
Emergency Medical Services Enterprise	0.0776		1,120,300
Total County-Wide Millage	\$3.4308	per \$1000	
Total County-Wide Taxes			\$49,534,703
Non County-Wide			
Unincorporated Municipal Service and Taxing Unit (MSTU)	\$0.2990	per \$1000	\$2,039,077
Aggregate Millage Rate	\$3.5720	per \$1000	
Total County & Non County-Wide Taxes			\$51,573,780
Prior Year Millage Rates			
<u>Fund</u>	MILLAGE		TAXES @ 96%
General	3.2792	per \$1000	\$45,297,825
County Public Health Unit	0.0430	•	\$594,661
Emergency Medical Services Enterprise	0.1086		\$1,500,000
Totals - Prior Year	\$3.4308	per \$1000	\$47,392,486
Taxes generated at the rolled-back rate would be the			
point from which increases are measures. Accordingly,	4 5204		¢2 142 217
proposed budgets represent an increase of:	4.52%		\$2,142,217

Millage - Last Ten Years

FUND	FY07	FY08	FY09	FY10	FY11
General	1.6449	1.5868	1.3802	1.3845	1.4546
Fine & Forfeiture	1.5519	1.5829	1.7748	1.7741	1.6724
County Public Health Unit	0.0547	0.0484	0.0520	0.0534	0.0578
Capital Outlay	0.2568	0.0000	0.0000	0.0000	0.0000
Emergency Medical Services Enterprise	0.1417	0.1262	0.0925	0.0779	0.1051
Total County-Wide Levy	3.6500	3.3443	3.2995	3.2899	3.2899
Unincorporated MSTU	0.2085	0.1888	0.1800	0.1800	0.1800
Aggregate Millage Rate	3.7417	3.4281	3.3802	3.3722	3.3735
FUND	FY12	FY13	FY14	FY15	FY16
General	1.4546	3.1153	3.3001	3.2792	3.3120
Fine & Forfeiture	1.6724	0.0000	0.0000	0.0000	0.0000
County Public Health Unit	0.0578	0.0602	0.0478	0.0430	0.0412
Capital Outlay	0.0000	0.0000	0.0000	0.0000	0.0000
Emergency Medical Services Enterprise	0.1051	0.1144	0.0829	0.1086	0.0776
Total County-Wide Levy	3.2899	3.2899	3.4308	3.4308	3.4308
Unincorporated MSTU	0.1800	0.1800	0.1800	0.2990	0.2990
Aggregate Millage Rate	3.3744	3.3755	3.5156	3.5729	3.5720





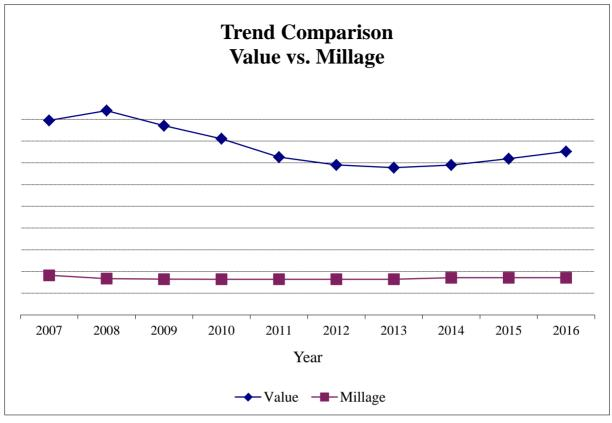


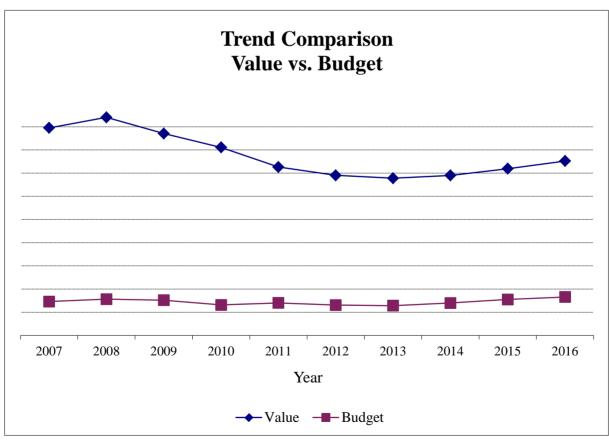
Property Value - Last Ten Years

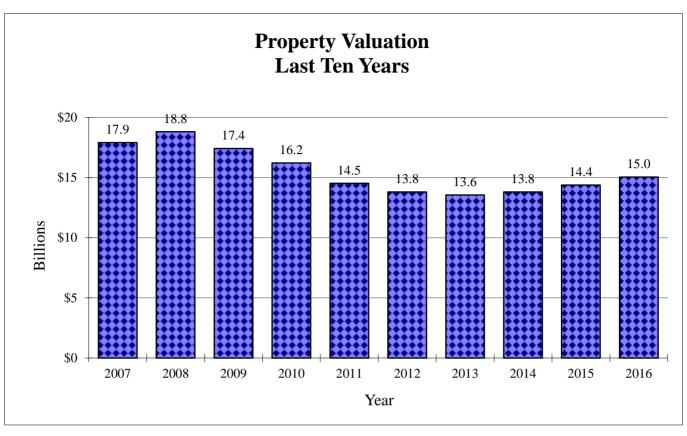
Year	Final Valuation	Millage	Taxes @ 95%	Total Budget
2007	\$17,899,368,086	3.6500	\$62,066,059	\$292,259,226
2008	\$18,806,640,352	3.3443	\$59,750,295	\$313,172,524
2009	\$17,410,630,993	3.2995	\$54,574,058	\$304,080,099
2010	\$16,213,042,985	3.2899	\$50,672,326	\$263,569,236
2011	\$14,521,804,221	3.2899	\$45,386,520	\$280,421,796
2012	\$13,802,468,365	3.2899	\$43,138,304	\$261,624,931
2013	\$13,554,486,285	3.2899	\$42,363,259	\$257,241,963
2014	\$13,795,170,133	3.4308 (2)	\$45,435,331	\$279,897,664
2015	\$14,375,730,735	3.4308 (2)	\$47,392,486	\$310,010,770
2016 (1	\$15,039,829,982	3.4308 (2)	\$49,534,703	\$331,339,247

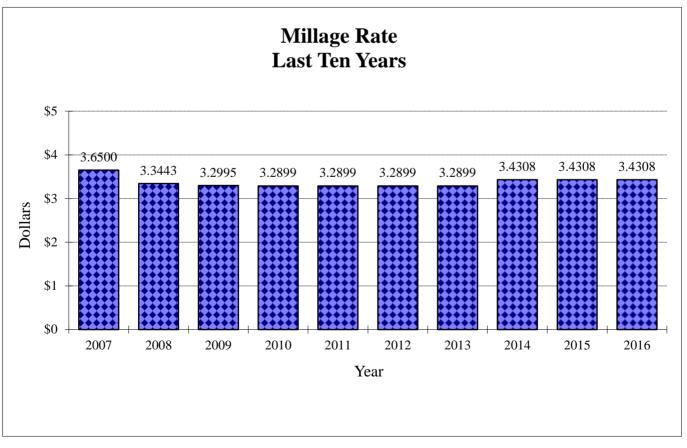
⁽¹⁾ Certified as of July 1, 2015.

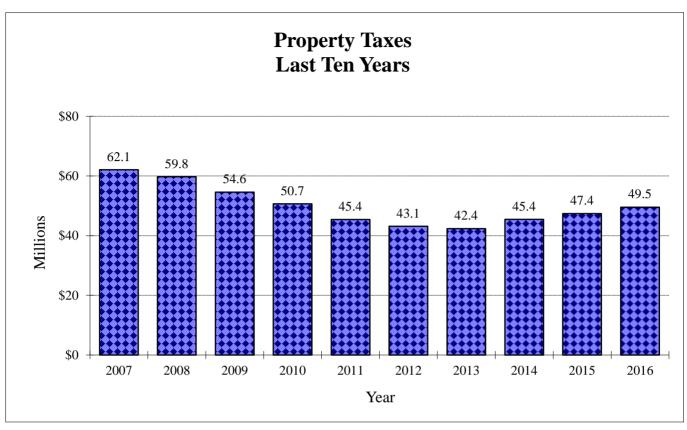
⁽²⁾ Taxes at 96%

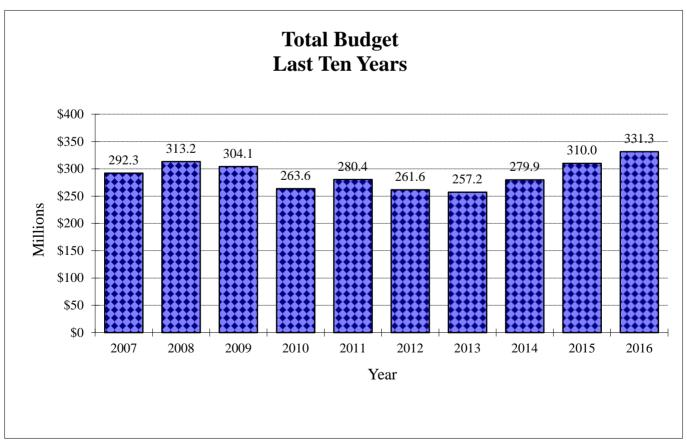










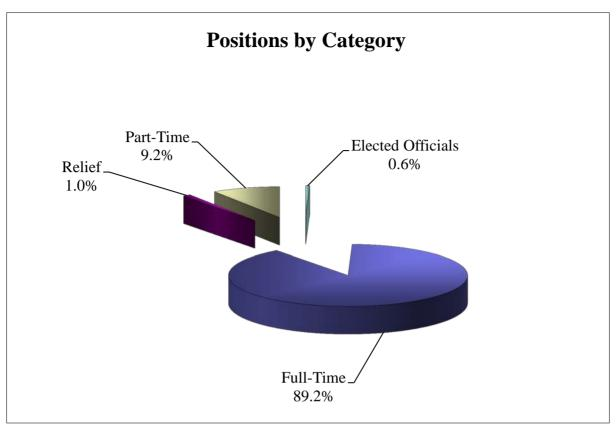


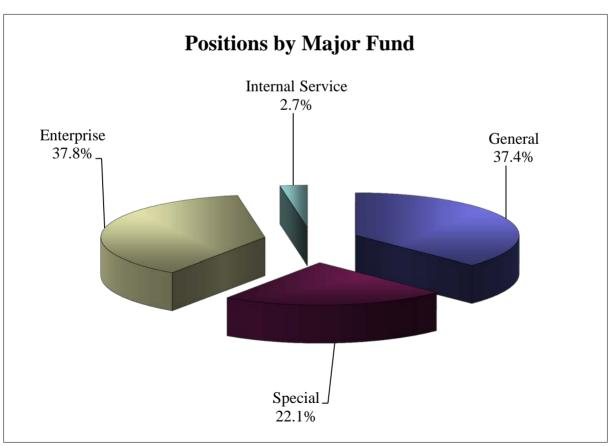
Human Resources Summary

Fund	Title	FY14	FY15	FY16	+/-
001	Board of County Commissioners	9	9	9	0
	County Administrator	5	5	7	2
	Purchasing	6	6	7	1
	Human Resources	8	8	8	0
	Legal Services	1	0	0	0
	Growth Management	11	11	11	0
	Geographical Information Systems	8	9	9	0
	Systems and Networking	7	7	8	1
	Applications and Administration	5	5	5	0
	Facility Maintenance	44	48	51	3
	Emergency Management	3	3	3	0
	County Warning Point	16	16	18	2
	Code Enforcement	3	4	4	0
	Beach Safety	24	24	27	3
	Corrections	129	135	134	(1)
	Agriculture Extension	9	10	10	0
	Veterans Services	3	3	3	0
	Mosquito Control	8	8	8	0
	Library Cooperative	1	1	1	0
	Tourist District Parks	0	2	2	0
	Pretrial Services	4	4	4	0
	FDLIS Cooperative - Grant	1	1	1	0
	Drug Court/Mental Health - Grant	4	4	4	0
	General Fund	309	323	334	11
	General I unu	307	323	334	11
101	Engineering & Administration	15	15	26	11
	Road Maintenance	95	94	56	(38)
	Traffic Signal Maintenance	5	5	5	0
	Stormwater Management	4	4	12	8
	Road Construction	0	0	21	21
	Traffic Planner - Grant	1	1	1	0
104	5th TDT-Tourism Promotion	0	1	1	0
	2nd TDT-Administration	9	11	11	0
	3rd TDT-C.C. Promotions	5	5	6	1
	3rd TDT-C.C. Administration	21	23	23	0
	1st TDT-Beaches & Parks	2	2	2	0
108	911 Coordinator	6	6	6	0
115	Unincorporated County Parks	19	19	19	0
119	Prisoner Benefit	3	3	3	0
120	Judicial Innovations	4	4	4	0
120	Law Library	1	1	1	0
	Special Revenue Funds	190	194	197	3
411	Water & Sewer-Operating	121	124	128	4
421	Airport Administration	8	8	9	1
	Airport-Operating	14	12	12	0
	Airport Security	25	20	20	0
	Airport Operations Center	0	9	9	0
	Destin	2	2	2	0
	Bob Sikes	1	1	1	0

Human Resources Summary

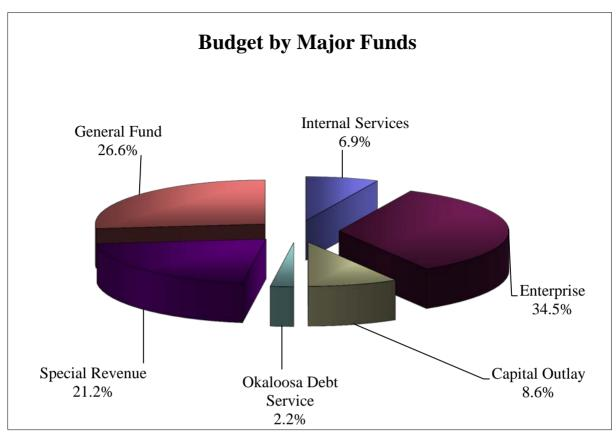
Fund	Title	FY14	FY15	FY16	+/-
430	Solid Waste	5	14	14	0
441	Inspection	12	12	12	0
450	Emergency Medical Services	111	130	130	0
		299	332	337	5
501	Risk Management	3	3	3	0
502	Fleet Operations	20	21	21	0
	Internal Service Funds	23	24	24	0
	GRAND TOTAL	821	873	892	19
	Elected Officials	5	5	5	0
	Full-time	749	781	796	15
	Part-time	7	10	9	(1)
	Relief	67	77	82	5
	Total	828	873	892	19

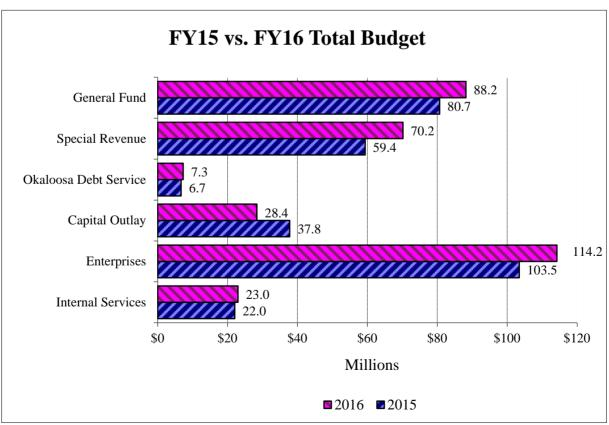




Summary of Balances Revenues and Expenditures

		Approved	Approved	Approved	\$	%
Fund	Title	2014	2015	2016	Inc/(Dec)	Inc/(Dec)
001	General Fund	\$77,119,937	\$80,663,802	\$88,186,335	\$7,522,533	9.3%
101	County Transportation Trust Fund	\$9,617,825	\$10,437,555	\$10,960,718	\$523,163	5.0%
104	Tourist Development Fund	\$21,290,000	\$34,917,500	\$45,459,814	\$10,542,314	30.2%
105	Natural Disaster Fund	\$100,000	\$0	\$0	\$0	NA
106	S.H.I.P. Fund	\$303,407	\$306,925	\$312,115	\$5,190	1.7%
108	E-911 Operations Fund	\$2,289,600	\$1,964,600	\$1,743,250	(\$221,350)	-11.3%
109	Radio Communications Fund	\$131,000	\$137,250	\$176,000	\$38,750	28.2%
110	Law Enforcement Trust Fund	\$25,000	\$20,000	\$3,000	(\$17,000)	-85.0%
111	Police Academy Fund	\$85,500	\$35,450	\$38,350	\$2,900	8.2%
112	County Public Health Fund	\$648,435	\$601,661	\$601,661	\$0	0.0%
113	M.S.B.U. Fund	\$858,981	\$962,768	\$946,583	(\$16,185)	-1.7%
115	Unincorporated County Parks Fund	\$6,166,325	\$6,654,366	\$6,139,077	(\$515,289)	-7.7%
119	Prisoner Benefit Fund	\$1,040,500	\$1,115,500	\$1,277,600	\$162,100	14.5%
120	Additional Court Cost Fund	\$2,111,477	\$1,940,805	\$2,234,150	\$293,345	15.1%
121	Drug Abuse Trust Fund	\$55,500	\$50,000	\$58,300	\$8,300	16.6%
122	Domestic Violence Trust Fund	\$257,505	\$52,255	\$32,255	(\$20,000)	-38.3%
123	Traffic Education Fund	\$90,500	\$160,000	\$200,750	\$40,750	25.5%
201	Okaloosa Debt Service Fund	\$6,557,859	\$6,713,226	\$7,328,441	\$615,215	9.2%
301	Capital Outlay Construction Trust Fund	\$4,978,660	\$23,500,000	\$13,814,075	(\$9,685,925)	-41.2%
302	Road/Bridge Construction Fund	\$14,042,500	\$14,279,000	\$14,590,000	\$311,000	2.2%
411	Water & Sewer Enterprise Fund	\$53,878,048	\$60,940,755	\$65,277,202	\$4,336,447	7.1%
421	Airport Enterprise Fund	\$24,597,001	\$24,016,330	\$29,465,471	\$5,449,141	22.7%
430	Solid Waste Enterprise Fund	\$9,576,500	\$8,576,000	\$8,976,000	\$400,000	4.7%
441	Inspection Enterprise Fund	\$1,460,815	\$1,615,916	\$1,826,503	\$210,587	13.0%
450	Emergency Medical Service Enterprise Fund	\$7,729,609	\$8,303,304	\$8,688,300	\$384,996	4.6%
460	Convention Center Enterprise Fund	\$12,677,750	\$0	\$0	\$0	NA
501	Self Insurance Fund	\$16,078,695	\$15,751,817	\$17,406,297	\$1,654,480	10.5%
502	Garage Services Fund	\$6,128,735	\$6,293,985	\$5,597,000	(\$696,985)	-11.1%
	TOTAL	\$279,897,664	\$310,010,770	\$331,339,247	\$21,328,477	6.9%





Fund	Dept	Title		FY15	FY16	+/-	%
001		General Revenue		\$74,465,066	\$81,762,636	\$7,297,570	9.8%
	0103R	Purchasing		\$25,000	\$20,000	(\$5,000)	-20.0%
	0108R	Planning		\$73,700	\$93,000	\$19,300	26.2%
	0111R	Information Systems		\$331,320	\$272,550	(\$58,770)	-17.7%
	0112R	Facilities Maintenance		\$90,200	\$80,300	(\$9,900)	-11.0%
	0122R	County Warning Point		\$96,500	\$97,500	\$1,000	1.0%
	0124R	Code Enforcement		\$36,808	\$48,271	\$11,463	31.1%
	0125R	Beach Safety		\$519,157	\$562,304	\$43,147	8.3%
	0126R	Corrections		\$540,400	\$604,000	\$63,600	11.8%
	0127R	Medical Examiner		\$16,315	\$16,315	\$0	0.0%
	0130R	Agriculture Extension		\$7,139	\$5,006	(\$2,133)	-29.9%
	0170R	County Parks		\$28,000	\$48,000	\$20,000	71.4%
	0171R	Library Cooperative		\$565,001	\$619,135	\$54,134	9.6%
	0175R	Tourist District Parks		\$828,178	\$888,703	\$60,525	7.3%
	0183R	Sheriff		\$2,815,953	\$2,814,045	(\$1,908)	-0.1%
	0610R	Pretrial Services		\$25,000	\$35,000	\$10,000	40.0%
		FDCF MH & DCCM		\$156,524	\$175,489	\$18,965	12.1%
		State Aid Library (12)		\$43,541	\$44,081	\$540	1.2%
		3 \ /	TOTAL	\$80,663,802	\$88,186,335	\$7,522,533	9.3%
101	1001R	Engineering & Administration		\$8,281,491	\$2,014,443	(\$6,267,048)	-75.7%
	1002R	Road Maintenance		\$0	\$4,462,719	\$4,462,719	NA
	1003R	Traffic Signal Maintenance		\$0	\$720,995	\$720,995	NA
	1004R	Stormwater Management		\$2,063,708	\$2,256,389	\$192,681	9.3%
		Road Construction		\$0	\$1,413,453	\$1,413,453	NA
	71901R	DOT Traffic Signalization (09)		\$92,356	\$92,719	\$363	0.4%
			TOTAL	\$10,437,555	\$10,960,718	\$523,163	5.0%
104		5th TDT		\$6,237,500	\$5,977,744	(\$259,756)	-4.2%
		2nd TDT		\$5,427,500	\$3,852,249	(\$1,575,251)	-29.0%
		3rd TDT		\$5,376,000	\$5,886,120	\$510,120	9.5%
		1st TDT		\$9,760,500	\$17,065,061	\$7,304,561	74.8%
		Special Assessment		\$356,000	\$361,800	\$5,800	1.6%
	1179R	4th TDT	_	\$7,760,000	\$12,316,840	\$4,556,840	58.7%
			TOTAL	\$34,917,500	\$45,459,814	\$10,542,314	30.2%
105	1200R	Natural Disaster		\$0	\$0	\$0	NA
105	120010	Natural Disaster	TOTAL	\$0 \$0	\$0	\$0	0.0%
			TOTAL	ΨΟ	ΨΟ	ΨΟ	0.070
106	1351R	E.J.M. Aerospace		\$306,925	\$312,115	\$5,190	1.7%
		-	TOTAL	\$306,925	\$312,115	\$5,190	1.7%
108	1401R	9-1-1 Coordinator	_	\$1,964,600	\$1,743,250	(\$221,350)	-11.3%
			TOTAL	\$1,964,600	\$1,743,250	(\$221,350)	-11.3%
109	1021P	Radio Communications Program		\$127.250	\$176,000	\$38,750	28.2%
109	1021K	Radio Communications Program	TOTAL	\$137,250 \$137,250	\$176,000 \$176,000	\$38,750	28.2%
			IOIAL	\$137,230	\$170,000	\$30,730	20.270
110	1022R	Law Enforcement Trust		\$20,000	\$3,000	(\$17,000)	-85.0%
			TOTAL	\$20,000	\$3,000	(\$17,000)	-85.0%
111	1023R	Policy Academy	_	\$35,450	\$38,350	\$2,900	8.2%
			TOTAL	\$35,450	\$38,350	\$2,900	8.2%

Fund	Dept	Title		FY15	FY16	+/-	%
112	1550R	County Health Department		\$601,661	\$601,661	\$0	0.0%
			TOTAL	\$601,661	\$601,661	\$0	0.0%
113	1601R	Tanglewood MSBU		\$23,378	\$19,096	(\$4,282)	-18.3%
	1602R	Island Lights MSBU		\$266,156	\$281,905	\$15,749	5.9%
	1603R	Northgate MSBU		\$20,291	\$22,550	\$2,259	11.1%
	1604R	Chateauguay II MSBU		\$2,354	\$1,761	(\$593)	-25.2%
	1605R	Gable Estates MSBU		\$2,723	\$2,247	(\$476)	-17.5%
	1606R	Valencia Arms MSBU		\$11,426	\$12,907	\$1,481	13.0%
	1607R	Colony Estates MSBU		\$5,929	\$3,216	(\$2,713)	-45.8%
	1608R	Hidden Trails MSBU		\$6,092	\$5,864	(\$228)	-3.7%
	1609R	Lafitte Crescent MSBU		\$2,581	\$2,495	(\$86)	-3.3%
	1610R	McFarland MSBU		\$5,560	\$6,325	\$765	13.8%
	1611R	Sylvania Heights MSBU		\$12,687	\$43,334	\$30,647	241.6%
	1612R	Willow Bend MSBU		\$1,002	\$844	(\$158)	-15.8%
	1613R	Lake Point MSBU		\$6,380	\$5,438	(\$942)	-14.8%
	1614R	Coventry Park MSBU		\$2,839	\$2,765	(\$74)	-2.6%
	1615R	Donlabrook MSBU		\$3,046	\$3,476	\$430	14.1%
	1616R	Emerald Point MSBU		\$4,092	\$4,730	\$638	15.6%
	1617R	Brookwood MSBU		\$1,389	\$1,428	\$39	2.8%
	1618R	Bristol Park MSBU		\$785	\$741	(\$44)	-5.6%
	1619R	Hidden Trails II MSBU		\$2,392	\$2,315	(\$77)	-3.2%
	1620R	Forest Cove MSBU		\$2,252	\$1,900	(\$352)	-15.6%
	1621R	Sandy Ridge MSBU		\$1,852	\$1,918	\$66	3.6%
	1622R	• •		\$2,005	\$2,101	\$96	4.8%
	1623R	Lake Point II MSBU		\$5,508	\$5,117	(\$391)	-7.1%
	1624R	Hidden Trails 6 MSBU		\$1,279	\$1,532	\$253	19.8%
	1625R	Lawton Court MSBU		\$1,828	\$1,689	(\$139)	-7.6%
	1626R	Mills Landing MSBU		\$3,915	\$3,578	(\$337)	-8.6%
		Rush Park West MSBU		\$5,677	\$5,267	(\$410)	-7.2%
	1628R	High Grove Plantation MSBU		\$676	\$670	(\$6)	-0.9%
		Victoria Park MSBU		\$3,598	\$2,917	(\$681)	-18.9%
	1630R	Lake Charleston MSBU		\$1,197	\$1,175	(\$22)	-1.8%
		Rocky Bayou MSBU		\$21,697	\$17,381	(\$4,316)	-19.9%
		Old Town MSBU		\$5,564	\$5,675	\$111	2.0%
	1633R	Rosebud Plantation MSBU		\$1,381	\$1,303	(\$78)	-5.6%
	1634R	Oakwood Townhomes MSBU		\$2,241	\$2,351	\$110	4.9%
	1635R	Hunter's Run MSBU		\$10,731	\$10,657	(\$74)	-0.7%
	1636R	Bent Tree MSBU		\$20,607	\$22,692	\$2,085	10.1%
	1637R	Whitrock Village MSBU		\$3,443	\$3,597	\$154	4.5%
	1638R	Emerald Village MSBU		\$3,525	\$3,146	(\$379)	-10.8%
	1639R	_		\$464	\$443	(\$21)	-4.5%
	1640R	Emerald Village I & II MSBU		\$4,236	\$3,741	(\$495)	-11.7%
	1641R	•		\$3,410	\$3,946	\$536	15.7%
		Eagles Nest Revenue		\$2,261	\$3,057	\$796	35.2%
		Colony Estates II MSBU		\$29,358	\$28,828	(\$530)	-1.8%
		Woodlawn Park Estate MSBU		\$2,824	\$3,065	\$241	8.5%
		China Cove MSBU		\$1,340	\$1,685	\$345	25.7%
		Parkview Road MSBU		\$550	\$654	\$104	18.9%
		Bluewater Bay MSTU		\$359,247	\$282,073	(\$77,174)	-21.5%
		Lake Pippin MSTU		\$79,000	\$100,988	\$21,988	27.8%
			TOTAL	\$962,768	\$946,583	(\$16,185)	-1.7%

Fund	Dept	Title		FY15	FY16	+/-	%
115	1750R	Unincorporated County Parks		\$6,654,366	\$6,139,077	(\$515,289)	-7.7%
			TOTAL	\$6,654,366	\$6,139,077	(\$515,289)	-7.7%
119	1024R	Prisoner Benefit		\$1,115,500	\$1,277,600	\$162,100	14.5%
			TOTAL	\$1,115,500	\$1,277,600	\$162,100	14.5%
120	1025R	Judicial Innovations		\$585,000	\$552,000	(\$33,000)	-5.6%
		Legal Aid		\$85,000	\$85,000	\$0	0.0%
		Law Library		\$100,850	\$101,170	\$320	0.3%
		Teen Court		\$170,980	\$170,980	\$0	0.0%
		Court Information Technology		\$438,975	\$650,000	\$211,025	48.1%
		Court Facilities		\$560,000	\$675,000	\$115,000	20.5%
			TOTAL	\$1,940,805	\$2,234,150	\$293,345	15.1%
121	1031R	Drug Abuse Trust		\$50,000	\$58,300	\$8,300	16.6%
			TOTAL	\$50,000	\$58,300	\$8,300	16.6%
122	1032R	Family Mediation		\$5,255	\$5,255	\$0	0.0%
		Domestic Violence Trust		\$47,000	\$27,000	(\$20,000)	-42.6%
			TOTAL	\$52,255	\$32,255	(\$20,000)	-38.3%
123	1034R	Traffic Education		\$160,000	\$200,750	\$40,750	25.5%
120	100.11	Traine Education	TOTAL	\$160,000	\$200,750	\$40,750	25.5%
201	2100R	Okaloosa Debt Service		\$4,010,044	\$3,678,117	(\$331,927)	-8.3%
201		Courthouse Annex Extension		\$2,032,604	\$2,034,019	\$1,415	0.1%
		West Destin Beach Note		\$670,578	\$670,793	\$215	0.0%
		Revenue Bond Series 2014		\$0	\$945,512	\$945,512	NA
	210)10	Revenue Bona Series 2011	TOTAL	\$6,713,226	\$7,328,441	\$615,215	9.2%
301	3100R	Capital Outlay Construction		\$2,285,000	\$2,535,277	\$250,277	11.0%
501		Judicial		\$20,678,390	\$10,678,500	(\$9,999,890)	-48.4%
		Capital Outlay Parks		\$71,610	\$55,298	(\$16,312)	-22.8%
		Florida Boating Improvement Progra	m	\$465,000	\$545,000	\$80,000	17.2%
	01,710	Tionen Zommig improvement rogin	TOTAL	\$23,500,000	\$13,814,075	(\$9,685,925)	-41.2%
302	3201R	Road/Bridge CGT		\$10,025,000	\$10,140,000	\$115,000	1.1%
	3202R	Road/Bridge 1 LOGT		\$3,754,000	\$3,450,000	(\$304,000)	-8.1%
		R/B Resurfacing		\$500,000	\$1,000,000	\$500,000	100.0%
			TOTAL	\$14,279,000	\$14,590,000	\$311,000	2.2%
411	4100R	Water & Sewer		\$52,440,755	\$60,077,202	\$7,636,447	14.6%
	4140R	Eglin Plant Expansion		\$1,500,000	\$200,000	(\$1,300,000)	-86.7%
		Water & Sewer 2012 Loan		\$7,000,000	\$5,000,000	(\$2,000,000)	-28.6%
			TOTAL	\$60,940,755	\$65,277,202	\$4,336,447	7.1%
421	4200R	Airport Revenue		\$3,110,000	\$6,100,000	\$2,990,000	96.1%
		=		\$7,449,039	\$7,915,469	\$466,430	6.3%
		Destin Airport		\$604,100	\$525,050	(\$79,050)	-13.1%
		Bob Sikes Airport		\$372,352	\$367,952	(\$4,400)	-1.2%
	4255R	-		\$8,454,236	\$10,032,000	\$1,577,764	18.7%
	4256R	C.F.C.		\$4,026,603	\$4,525,000	\$498,397	12.4%
			TOTAL	\$24,016,330	\$29,465,471	\$5,449,141	22.7%

Fund	Dept	Title		FY15	FY16	+/-	%
430	4300R	Solid Waste		\$8,576,000	\$8,976,000	\$400,000	4.7%
		,	TOTAL	\$8,576,000	\$8,976,000	\$400,000	4.7%
441	4400R	Inspections		\$1,615,916	\$1,826,503	\$210,587	13.0%
		,	TOTAL	\$1,615,916	\$1,826,503	\$210,587	13.0%
450	4500R	Emergency Medical Service		\$8,303,304	\$8,688,300	\$384,996	4.6%
		•	TOTAL	\$8,303,304	\$8,688,300	\$384,996	4.6%
501	5100R	Self Insurance		\$15,751,817	\$17,406,297	\$1,654,480	10.5%
		,	TOTAL	\$15,751,817	\$17,406,297	\$1,654,480	10.5%
502	5200R	Garage Services		\$6,293,985	\$5,597,000	(\$696,985)	-11.1%
		6	TOTAL	\$6,293,985	\$5,597,000	(\$696,985)	-11.1%
		GRAND TOTAL	<u>-</u>	\$310,010,770	\$331,339,247	\$21,328,477	6.9%

Fund	Dept	Title	FY15	FY16	+/-	%
001	0101	Board of County Commissioners	\$829,388	\$851,662	\$22,274	2.7%
	0102	County Administrator	\$376,509	\$704,088	\$327,579	87.0%
	0103	Purchasing	\$445,542	\$516,997	\$71,455	16.0%
	0104	Human Resources	\$579,614	\$617,077	\$37,463	6.5%
	0107	Legal Services	\$302,767	\$300,500	(\$2,267)	-0.7%
	0108	Planning	\$722,576	\$732,997	\$10,421	1.4%
	0109	General Services-Planning	\$11,459	\$11,459	\$0	0.0%
	01112	Geographical Info rmationSystems	\$738,350	\$839,668	\$101,318	13.7%
	01113	Systems & Networking	\$852,517	\$966,549	\$114,032	13.4%
	01114	Applications & Admininistration	\$583,344	\$554,600	(\$28,744)	-4.9%
	01115	= =	\$317,150	\$257,950	(\$59,200)	-18.7%
	0112	Facilities Maintenance	\$3,253,737	\$3,446,548	\$192,811	5.9%
	0114	General Services-Other	\$2,164,212	\$2,989,788	\$825,576	38.1%
	0115	Property Appraiser Operating	\$326,287	\$70,000	(\$256,287)	-78.5%
	0116	Tax Collector Operating	\$3,465,034	\$3,417,000	(\$48,034)	-1.4%
	0120	ž – <u>e</u>	\$53,719	\$39,505	(\$14,214)	-26.5%
	0121	Emergency Management	\$348,056	\$352,995	\$4,939	1.4%
		County Warning Point	\$993,372	\$1,017,325	\$23,953	2.4%
		Code Enforcement	\$216,061	\$205,125	(\$10,936)	-5.1%
	0125	Beach Safety	\$519,157	\$562,304	\$43,147	8.3%
		Corrections	\$13,082,119	\$13,754,038	\$671,919	5.1%
	0127	Medical Examiner	\$474,022	\$482,535	\$8,513	1.8%
	0130	Agriculture Extension	\$347,218	\$350,965	\$3,747	1.1%
	0131	General Services-Conservation	\$45,215	\$45,215	\$0	0.0%
	0141	Community Transit	\$262,000	\$224,612	(\$37,388)	-14.3%
	0150		\$1,355,244	\$1,453,051	\$97,807	7.2%
	0151	Veterans Service	\$166,959	\$182,472	\$15,513	9.3%
	0160	Mosquito Control	\$577,794	\$602,413	\$24,619	4.3%
	0161	Public Health	\$479,980	\$479,980	\$0	0.0%
		Mental Health	\$370,383	\$460,383	\$90,000	24.3%
	0163	Human Services	\$2,012,532	\$2,275,457	\$262,925	13.1%
		County Parks	\$233,549	\$248,895	\$15,346	6.6%
	0171	Library Cooperative	\$601,213	\$619,135	\$17,922	3.0%
	0175	Tourist District Parks	\$828,178	\$888,703	\$60,525	7.3%
		Clerk to the Board of County Commissioners	\$1,433,219	\$1,491,258	\$58,039	4.0%
		Property Appraiser	\$3,616,268	\$3,534,662	(\$81,606)	-2.3%
	0183	Sheriff	\$31,598,890	\$33,528,890	\$1,930,000	6.1%
	0184	Supervisor of Elections	\$1,627,477	\$1,858,491	\$231,014	14.2%
	0199	Reserves/Miscellaneous	\$3,796,231	\$6,575,279	\$2,779,048	73.2%
	0601	State Attorney Office	\$88,510	\$88,510	\$0	0.0%
	0602	Public Defender Office	\$0	\$900	\$900	NA
	0603	Court Administration	\$3,750	\$8,500	\$4,750	126.7%
	0604	Administration-Circuit Court	\$0	\$1,200	\$1,200	NA
	0610	Pretrial Services Program	\$364,135	\$357,084	(\$7,051)	-1.9%
	701291	FDCF MH & DCCM	\$156,524	\$175,489	\$18,965	12.1%
	701271	State Aid Library (13)	\$43,541	\$44,081	\$540	1.2%
		TOTAL	\$80,663,802	\$88,186,335	\$7,522,533	9.3%

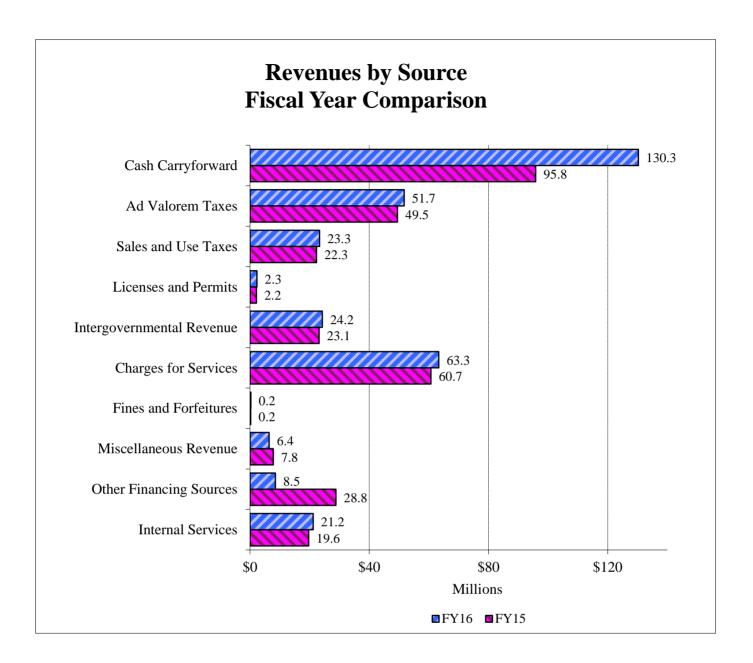
Fund	Dept	Title		FY15	FY16	+/-	%
101	1001	Engineering & Administration		\$1,302,919	\$2,014,443	\$711,524	54.6%
	1002	Road Maintenance		\$6,421,080	\$4,462,719	(\$1,958,361)	-30.5%
	1003	Traffic Signal Maintenance		\$557,492	\$720,995	\$163,503	29.3%
	1004	Stormwater Management		\$2,063,708	\$2,256,389	\$192,681	9.3%
	1005	Road Construction		\$0	\$1,413,453	\$1,413,453	NA
	71901	FDOT Traffic Signals (09)	_	\$92,356	\$92,719	\$363	0.4%
			TOTAL	\$10,437,555	\$10,960,718	\$523,163	5.0%
104	1151	5th TDT - Tourism Promotion		\$6,237,500	\$5,977,744	(\$259,756)	-4.2%
	1152	2nd TDT - Administration		\$5,427,500	\$3,852,249	(\$1,575,251)	-29.0%
	1172	3rd TDT - Promotions		\$1,221,938	\$1,711,751	\$489,813	40.1%
	1173	3rd TDT - O&M		\$4,154,062	\$4,174,369	\$20,307	0.5%
	1175	1st TDT - Beaches & Parks		\$9,760,500	\$17,065,061	\$7,304,561	74.8%
	1176	Speical Assessments		\$356,000	\$361,800	\$5,800	1.6%
	1179	4th TDT - C.C. Capital	_	\$7,760,000	\$12,316,840	\$4,556,840	58.7%
			TOTAL	\$34,917,500	\$45,459,814	\$10,542,314	30.2%
105	1298	Interfund Transfer	_	\$0	\$0	\$0	NA
			TOTAL	\$0	\$0	\$0	NA
106	1351	E.J.M. Aerospace	_	\$306,925	\$312,115	\$5,190	1.7%
			TOTAL	\$306,925	\$312,115	\$5,190	1.7%
108	1401	9-1-1 Coordinator	_	\$1,964,600	\$1,743,250	(\$221,350)	-11.3%
			TOTAL	\$1,964,600	\$1,743,250	(\$221,350)	-11.3%
109	1021	Radio Communications Program	_	\$137,250	\$176,000	\$38,750	28.2%
			TOTAL	\$137,250	\$176,000	\$38,750	28.2%
110	1022	Law Enforcement Trust	_	\$20,000	\$3,000	(\$17,000)	-85.0%
			TOTAL	\$20,000	\$3,000	(\$17,000)	-85.0%
111	1023	Policy Academy	<u>-</u>	\$35,450	\$38,350	\$2,900	8.2%
			TOTAL	\$35,450	\$38,350	\$2,900	8.2%
112	1550	County Health Department	_	\$601,661	\$601,661	\$0	0.0%
			TOTAL	\$601,661	\$601,661	\$0	0.0%
113	1601	Tanglewood MSBU		\$23,378	\$19,096	(\$4,282)	-18.3%
	1602	Island Lights MSBU		\$266,156	\$281,905	\$15,749	5.9%
	1603	Northgate MSBU		\$20,291	\$22,550	\$2,259	11.1%
	1604	Chateauguay II MSBU		\$2,354	\$1,761	(\$593)	-25.2%
	1605	Gable Estates MSBU		\$2,723	\$2,247	(\$476)	-17.5%
	1606	Valencia Arms MSBU		\$11,426	\$12,907	\$1,481	13.0%
	1607	Colony Estates I MSBU		\$5,929	\$3,216	(\$2,713)	-45.8%
	1608	Hidden Trails MSBU		\$6,092	\$5,864	(\$228)	-3.7%
	1609	Lafitte Crescent MSBU		\$2,581	\$2,495	(\$86)	-3.3%
	1610	McFarland MSBU		\$5,560	\$6,325	\$765	13.8%
	1611	Sylvania Heights MSBU		\$12,687	\$43,334	\$30,647	241.6%
	1612	Willow Bend MSBU		\$1,002	\$844	(\$158)	-15.8%
	1613	Lake Point MSBU		\$6,380	\$5,438	(\$942)	-14.8%
	1614	Coventry Park MSBU		\$2,839	\$2,765	(\$74)	-2.6%
	1615	Donlabrook MSBU		\$3,046	\$3,476	\$430	14.1%

Fund	Dept	Title		FY15	FY16	+/-	%
·	1616	Emerald Point MSBU		\$4,092	\$4,730	\$638	15.6%
	1617	Brookwood MSBU		\$1,389	\$1,428	\$39	2.8%
	1618	Bristol Park MSBU		\$785	\$741	(\$44)	-5.6%
	1619	Hidden Trails II MSBU		\$2,392	\$2,315	(\$77)	-3.2%
	1620	Forest Cove MSBU		\$2,252	\$1,900	(\$352)	-15.6%
	1621	Sandy Ridge MSBU		\$1,852	\$1,918	\$66	3.6%
	1622	Cherokee Bend MSBU		\$2,005	\$2,101	\$96	4.8%
	1623	Lake Point II MSBU		\$5,508	\$5,117	(\$391)	-7.1%
	1624	Hidden Trails 6 MSBU		\$1,279	\$1,532	\$253	19.8%
	1625	Lawton Court MSBU		\$1,828	\$1,689	(\$139)	-7.6%
	1626	Mills Landing MSBU		\$3,915	\$3,578	(\$337)	-8.6%
	1627	Rush Park West MSBU		\$5,677	\$5,267	(\$410)	-7.2%
	1628	High Grove Plantation MSBU		\$676	\$670	(\$6)	-0.9%
	1629	Victoria Park MSBU		\$3,598	\$2,917	(\$681)	-18.9%
	1630	Lake Charleston MSBU		\$1,197	\$1,175	(\$22)	-1.8%
	1631	Rocky Bayou MSBU		\$21,697	\$17,381	(\$4,316)	-19.9%
	1632	Old Town MSBU		\$5,564	\$5,675	\$111	2.0%
	1633	Rosebud Plantation MSBU		\$1,381	\$1,303	(\$78)	-5.6%
	1634	Oakwood Townhomes MSBU		\$2,241	\$2,351	\$110	4.9%
	1635	Hunter's Run MSBU		\$10,731	\$10,657	(\$74)	-0.7%
	1636	Bent Tree MSBU		\$20,607	\$22,692	\$2,085	10.1%
	1637	Whitrock Village MSBU		\$3,443	\$3,597	\$154	4.5%
	1638	Emerald Village MSBU		\$3,525	\$3,146	(\$379)	-10.8%
	1639	Glenwood Court MSBU		\$464	\$443	(\$21)	-4.5%
	1640	Emerald Village I & II MSBU		\$4,236	\$3,741	(\$495)	-11.7%
	1641	Stonebridge I-V MSBU		\$3,410	\$3,946	\$536	15.7%
	1642	Eagles Nest MSBU		\$2,261	\$3,057	\$796	35.2%
	1643	Colony Estates II MSBU		\$29,358	\$28,828	(\$530)	-1.8%
	1644	Woodland Park Estate MSBU		\$2,824	\$3,065	\$241	8.5%
	1645	China Cove MSBU		\$1,340	\$1,685	\$345	25.7%
	1646	Parkview Road MSBU		\$550	\$654	\$104	18.9%
	1695	Bluewater Bay MSTU		\$359,247	\$282,073	(\$77,174)	-21.5%
	1697	Lake Pippin MSTU		\$79,000	\$100,988	\$21,988	27.8%
			TOTAL	\$962,768	\$946,583	(\$16,185)	-1.7%
115	1750	County Parks-Unincorporated Areas		\$1,251,052	\$1,239,599	(\$11,453)	-0.9%
	1755	Capital Projects		\$1,023,585	\$965,092	(\$58,493)	-5.7%
	1798	Interfund Transfer		\$1,231,208	\$1,262,342	\$31,134	2.5%
	1799	Reserves/Miscellaneous		\$3,148,521	\$2,672,044	(\$476,477)	-15.1%
	-,,,		TOTAL	\$6,654,366	\$6,139,077	(\$515,289)	-7.7%
119	1024	Prisoner Benefit		\$1 115 500	\$1,277,600	¢162 100	1.4.50/
117	1024	Filsoner Benefit	TOTAL	\$1,115,500 \$1,115,500	\$1,277,600	\$162,100 \$162,100	14.5% 14.5%
120	1025	Judicial Innovations		\$585,000	\$552,000	(\$33,000)	-5.6%
	1026	Legal Aid		\$85,000	\$85,000	\$0	0.0%
	1027	Law Library		\$100,850	\$101,170	\$320	0.3%
	1028	Teen Court		\$170,980	\$170,980	\$0	0.0%
	1029	Court Administration-IT		\$438,975	\$650,000	\$211,025	48.1%
	1030	Court Facilities	_	\$560,000	\$675,000	\$115,000	20.5%
			TOTAL	\$1,940,805	\$2,234,150	\$293,345	15.1%

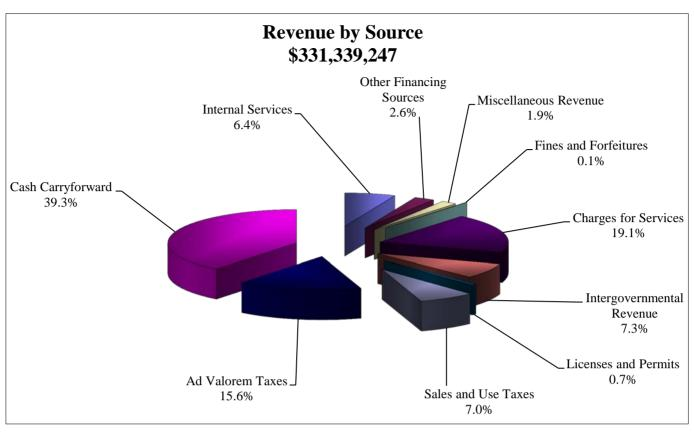
Fund	Dept	Title	FY15	FY16	+/-	%
121	1031	Drug Abuse Trust	\$50,000	\$58,300	\$8,300	16.6%
		TOTAL	\$50,000	\$58,300	\$8,300	16.6%
122	1032	Family Mediation	\$5,255	\$5,255	\$0	0.0%
	1033	Domestic Violence Trust	\$47,000	\$27,000	(\$20,000)	-42.6%
		TOTAL	\$52,255	\$32,255	(\$20,000)	-38.3%
123	1034	Traffic Education	\$160,000	\$200,750	\$40,750	25.5%
		TOTAL	\$160,000	\$200,750	\$40,750	25.5%
201	2103	Aids to Governments RRI 85	\$190,750	\$190,750	\$0	0.0%
	2105	Courthouse Annex Extension	\$2,032,604	\$2,034,019	\$1,415	0.1%
	2106	Bond - Brackin Building	\$265,870	\$266,677	\$807	0.3%
	2107	West Destin Beach Note	\$670,578	\$670,793	\$215	0.0%
	2109	Revenue Bond Sereies 2014	\$0	\$945,512	\$945,512	NA
	2198	Interfund Transfer	\$3,153,424	\$2,820,690	(\$332,734)	-10.6%
	2199	Reserves/Miscellaneous	\$400,000	\$400,000	\$0	0.0%
		TOTAL	\$6,713,226	\$7,328,441	\$615,215	9.2%
301	3110	Capital Outlay Projects	\$1,285,000	\$1,476,000	\$191,000	14.9%
	3120	Capital Outlay Projects-Public Safety	\$513,000	\$655,000	\$142,000	27.7%
	3140	Capital Outlay Projects-Transportation	\$40,000	\$0	(\$40,000)	-100.0%
	3160	Capital Outlay Projects-Judicial	\$20,678,390	\$10,678,500	(\$9,999,890)	-48.4%
	3170	Capital Outlay Projects-Culture/Recreation	\$104,053	\$103,327	(\$726)	-0.7%
	3175	Capital Outlay Projects-Parks	\$71,610	\$55,298	(\$16,312)	-22.8%
	3179	Capital Outlay Projects-F.B.I.P.	\$465,000	\$545,000	\$80,000	17.2%
	3198	Interfund Transfer	\$317,150	\$257,950	(\$59,200)	-18.7%
	3199	Reserves/Miscellaneous	\$25,797	\$43,000	\$17,203	66.7%
		TOTAL	\$23,500,000	\$13,814,075	(\$9,685,925)	-41.2%
302	3201	Road/Bridge-Constitutional Gas Tax	\$10,025,000	\$10,140,000	\$115,000	1.1%
	3202	Road/Bridge - 1 Local Option Gas Tax	\$3,754,000	\$3,450,000	(\$304,000)	-8.1%
	3204	Road/Bridge - Resurfacing	\$500,000	\$1,000,000	\$500,000	100.0%
		TOTAL	\$14,279,000	\$14,590,000	\$311,000	2.2%
411	4101	Water & Sewer-Operating	\$27,076,425	\$25,625,057	(\$1,451,368)	-5.4%
	4120	Water Construction	\$1,225,000	\$2,000,000	\$775,000	63.3%
	4125	Sewer Construction	\$9,000,000	\$12,175,000	\$3,175,000	35.3%
	4140	Eglin Plant Expansion	\$1,500,000	\$200,000	(\$1,300,000)	-86.7%
	4150	Water & Sewer 2012 Loan	\$7,000,000	\$5,000,000	(\$2,000,000)	-28.6%
	4199	Reserves/Miscellaneous	\$15,139,330	\$20,277,145	\$5,137,815	33.9%
		TOTAL	\$60,940,755	\$65,277,202	\$4,336,447	7.1%

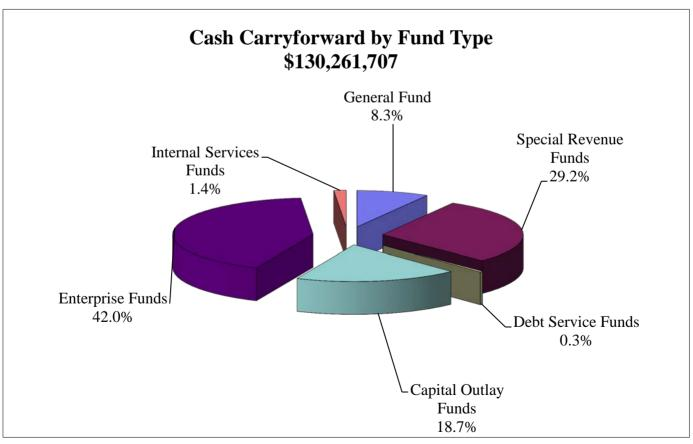
Fund	Dept	Title		FY15	FY16	+/-	%
421	4201	Airport Administration		\$1,951,417	\$1,962,003	\$10,586	0.5%
	4202	Airport-Operating		\$4,795,471	\$4,737,544	(\$57,927)	-1.2%
	4203	Airport Security		\$776,823	\$779,094	\$2,271	0.3%
	4204	Airport Operations Center		\$444,577	\$452,464	\$7,887	1.8%
	4210	Destin-Operating		\$182,483	\$248,409	\$65,926	36.1%
	4220	Bob Sikes-Operating		\$696,960	\$742,822	\$45,862	6.6%
	4225	Bob Sikes-Capitl Outlay		\$75,000	\$0	(\$75,000)	-100.0%
	4255	P.F.C. Operating		\$8,454,236	\$10,032,000	\$1,577,764	18.7%
	4256	C.F.C. Operating		\$4,026,603	\$4,525,000	\$498,397	12.4%
	4299	Reserves/Miscellaneous		\$2,612,760	\$5,986,135	\$3,373,375	129.1%
			TOTAL	\$24,016,330	\$29,465,471	\$5,449,141	22.7%
430	4301	Solid Waste		\$8,392,892	\$8,226,675	(\$166,217)	-2.0%
	4399	Reserves/Miscellaneous	·	\$183,108	\$749,325	\$566,217	309.2%
			TOTAL	\$8,576,000	\$8,976,000	\$400,000	4.7%
441	4400	Inspections		\$1,615,916	\$1,826,503	\$210,587	13.0%
		<u>F</u>	TOTAL	\$1,615,916	\$1,826,503	\$210,587	13.0%
450	4500	T		ФО 202 204	Φο του 200	#204.00 5	4.50/
450	4500	Emergency Medical Service	mom. r	\$8,303,304	\$8,688,300	\$384,996	4.6%
			TOTAL	\$8,303,304	\$8,688,300	\$384,996	4.6%
501	5101	Risk Management		\$220,092	\$221,956	\$1,864	0.8%
	5102	Self Insurance		\$12,939,757	\$13,973,407	\$1,033,650	8.0%
	5198	Interfund Transfer		\$880,000	\$1,200,000	\$320,000	36.4%
	5199	Reserves/Miscellaneous		\$1,711,968	\$2,010,934	\$298,966	17.5%
			TOTAL	\$15,751,817	\$17,406,297	\$1,654,480	10.5%
502	5200	Fleet Operations		\$6,293,985	\$5,597,000	(\$696,985)	-11.1%
302	3200	Tiect Operations	TOTAL	\$6,293,985	\$5,597,000	(\$696,985)	-11.1%
		GRAND TOTAL		\$310,010,770	\$331,339,247	\$21,328,477	6.9%


OK/	ALOC REV	SA COU FISCAL /ENUE O	OKALOOSA COUNTY BUDGET SUMMARY FISCAL YEAR 2015-2016 REVENUE OVERVIEW BY FUND	GET SUM 5-2016 V BY FUN	MARY D			
	9	GENERAL	SPECIAL REVENUE	DEBT SERVICE	CAPITAL PROJECTS	ENTERPRISE	INTERNAL SERVICE	TOTAL
CASH BALANCES BROUGHT FORWARD	5)	\$10,844,577	\$38,073,055	\$450,000	\$24,369,075	\$54,675,000	\$1,850,000	\$130,261,707
ESTIMATED REVENUES:								
Taxes: Millage Per \$1000	00							
Ad Valorem Taxes-County Wide 3.4	3.4308 \$	\$47,919,742	\$595,661			\$1,123,800		\$49,639,203
Unincorporated Parks-MSTU 0.2	0.2990		\$2,041,577					\$2,041,577
Local Option Fuel Tax			\$4,400,000		\$1,800,000			\$6,200,000
Other Taxes		\$2,100,000	\$15,000,000					\$17,100,000
Licenses and Permits		\$13,500	\$838,287			\$1,440,303		\$2,292,090
Intergovernmental Revenue	\$	\$14,494,570	\$2,637,719	\$5,046,500	\$2,070,000			\$24,248,789
Charges for Services		\$7,192,355	\$3,140,195			\$52,964,470		\$63,297,020
Fines and Forfeitures		\$4,500	\$240,000					\$244,500
Miscellaneous Revenue		\$1,444,783	\$295,725	\$486,148	\$150,000	\$3,996,903		\$6,373,559
Internal Services							\$21,153,297	\$21,153,297
Total Sources	\$7)	\$73,169,450	\$29,189,164	\$5,532,648	\$4,020,000	\$59,525,476	\$21,153,297	\$192,590,035
Transfers In		\$4,065,485	\$2,920,504	\$1,345,793	\$15,000	\$33,000		\$8,379,782
Debt Proceeds								80
Transfers from Elected Officials	ļ	\$106,823	006\$					\$107,723
Total Estimated Revenues, Transfers & Balances	∞ ∥	\$88,186,335	\$70,183,623	\$7,328,441	\$28,404,075	\$114,233,476	\$23,003,297	\$331,339,247

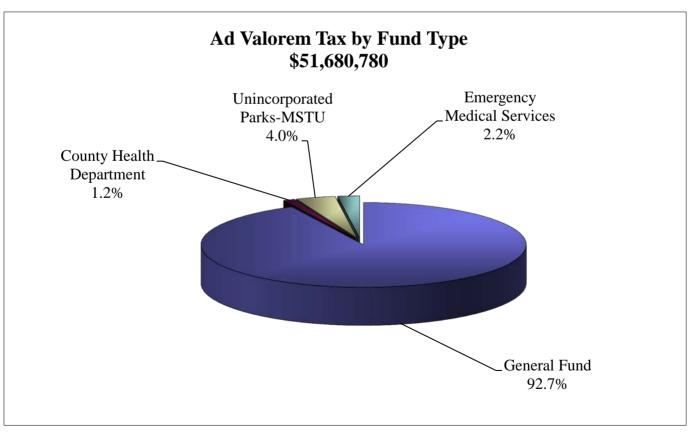


	FY15	FY16	% (+/-)
Cash Carryforward	\$95,820,861	\$130,261,707	35.9%
Ad Valorem Taxes	\$49,463,352	\$51,680,780	4.5%
Sales and Use Taxes	\$22,305,000	\$23,300,000	4.5%
Licenses and Permits	\$2,156,446	\$2,292,090	6.3%
Intergovernmental Revenue	\$23,133,921	\$24,248,789	4.8%
Charges for Services	\$60,681,330	\$63,297,020	4.3%
Fines and Forfeitures	\$213,000	\$244,500	14.8%
Miscellaneous Revenue	\$7,783,363	\$6,373,559	-18.1%
Other Financing Sources	\$28,807,695	\$8,487,505	-70.5%
Internal Services	\$19,645,802	\$21,153,297	7.7%
Total	\$310,010,770	\$331,339,247	6.9%

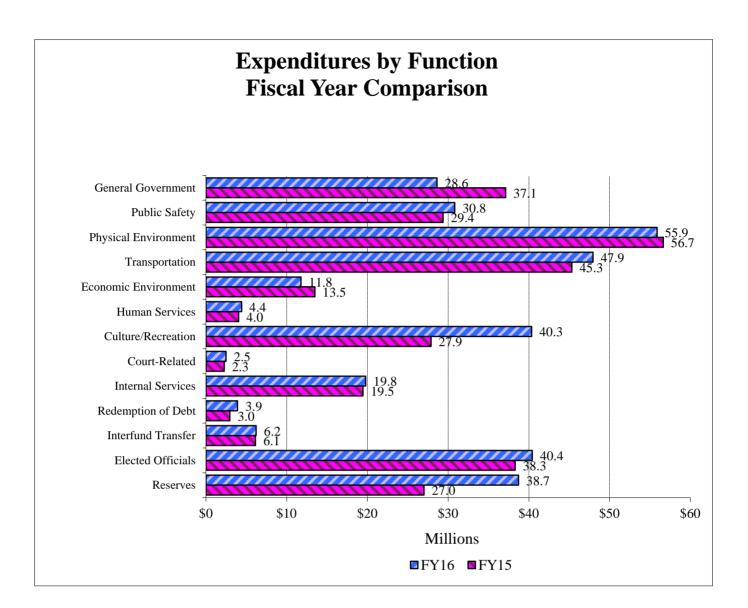




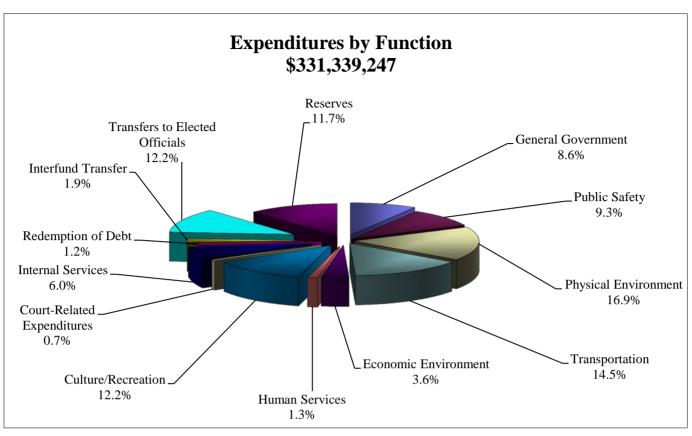


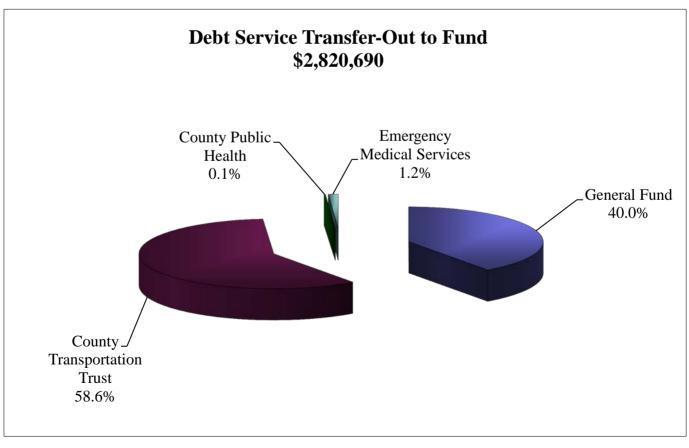


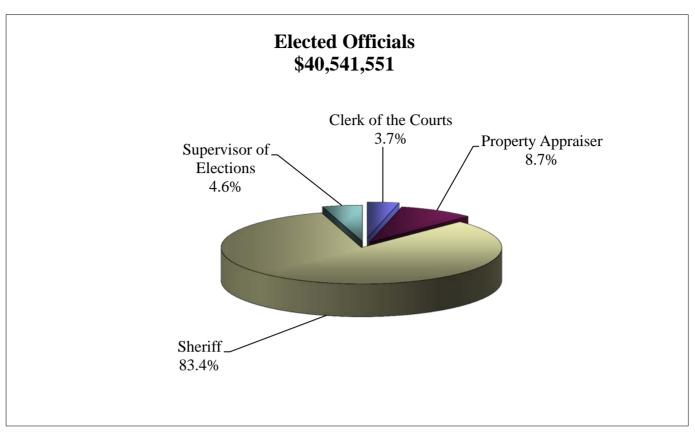
O	OKALOOSA COUNTY BUDGET SUMMARY FISCAL YEAR 2015-2016 EXPENDITURE OVERVIEW BY FUND	SA COUNTY BUDGET SU FISCAL YEAR 2015-2016 DITURE OVERVIEW BY	DGET SUN 015-2016 7IEW BY F	AMARY UND			
EXPENDITURES/EXPENSES	GENERAL	SPECIAL REVENUE	DEBT SERVICE	CAPITAL PROJECTS	ENTERPRISE	INTERNAL SERVICE	TOTAL BUDGET
General Government	\$16.276.883		\$190.750	\$12,154,500			\$28.622.133
Public Safety	\$16,413,827	\$3,235,200))	\$655,000	\$10,514,803		\$30,818,830
Physical Environment	\$396,180	\$2,256,389			\$53,226,732		\$55,879,301
Transportation	\$224,612	\$9,650,912		\$14,590,000	\$23,479,336		\$47,944,860
Economic Environment	\$1,635,523	\$10,142,108					\$11,777,631
Human Services	\$3,818,233	\$601,661					\$4,419,894
Culture/Recreation	\$1,800,814	\$37,834,512		\$703,625			\$40,338,951
Court-Related Expenditures	\$631,683	\$1,850,455					\$2,482,138
Internal Services						\$19,792,363	\$19,792,363
Redemption of Debt			\$3,917,001				\$3,917,001
Total Expenditures/Expenses	\$41,197,755	\$65,571,237	\$4,107,751	\$28,103,125	\$87,220,871	\$19,792,363	\$245,993,102
Interfund Transfer		\$1,937,342	\$2,820,690	\$257,950		\$1,200,000	\$6,215,982
Transfers to Elected Officials	\$40,413,301	\$3,000					\$40,416,301
Reserves	\$6,575,279	\$2,672,044	\$400,000	\$43,000	\$27,012,605	\$2,010,934	\$38,713,862
Total Appropriated Expenditures and Reserves	\$88,186,335	\$70,183,623	\$7,328,441	\$28,404,075	\$114,233,476	\$23,003,297	\$331,339,247

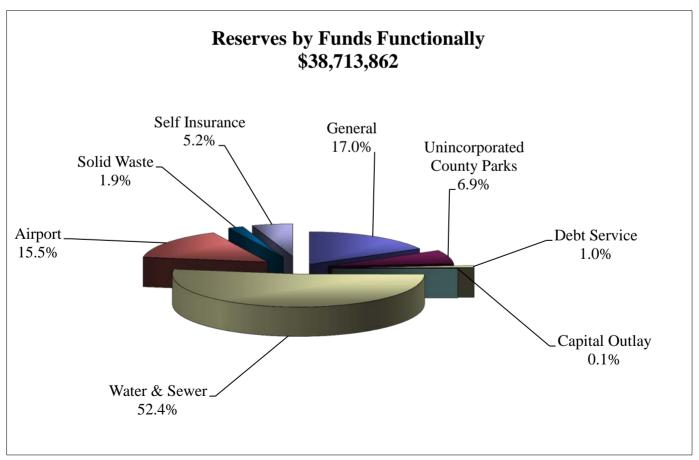


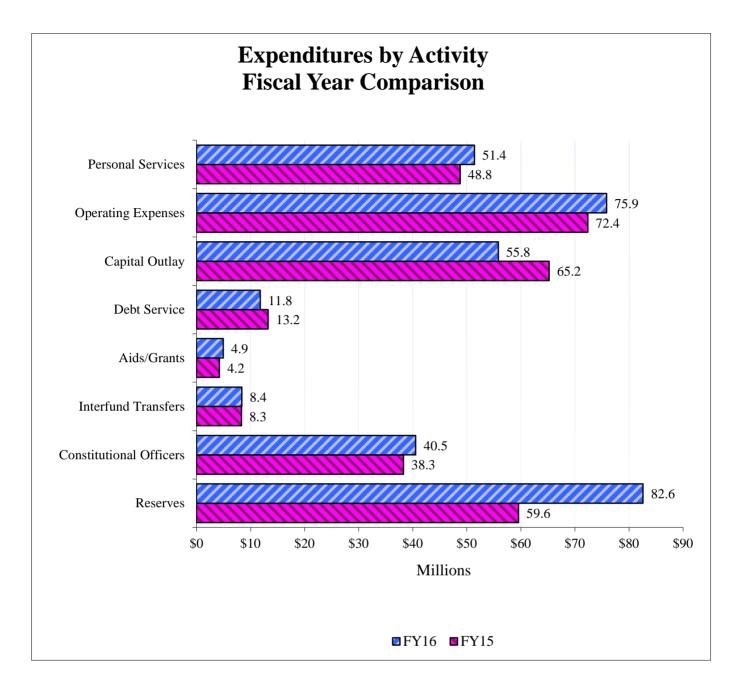
Description	FY15	FY16	% (+/-)
General Government	\$37,122,626	\$28,622,133	-22.9%
Public Safety	\$29,371,526	\$30,818,830	4.9%
Physical Environment	\$56,650,458	\$55,879,301	-1.4%
Transportation	\$45,321,185	\$47,944,860	5.8%
Economic Environment	\$13,494,128	\$11,777,631	-12.7%
Human Services	\$4,042,350	\$4,419,894	9.3%
Culture/Recreation	\$27,874,281	\$40,338,951	44.7%
Court-Related Expenditures	\$2,255,979	\$2,482,138	10.0%
Internal Services	\$19,453,834	\$19,792,363	1.7%
Redemption of Debt	\$2,969,052	\$3,917,001	31.9%
Interfund Transfer	\$6,141,782	\$6,215,982	1.2%
Transfers to Elected Officials	\$38,295,854	\$40,416,301	5.5%
Reserves	\$27,017,715	\$38,713,862	43.3%
Total	\$310,010,770	\$331,339,247	6.9%











Description	FY15	FY16	% (+/-)
Personal Services	\$48,766,918	\$51,411,324	5.4%
Operating Expenses	\$72,386,587	\$75,861,182	4.8%
Capital Outlay	\$65,215,091	\$55,818,865	-14.4%
Debt Service	\$13,231,145	\$11,794,001	-10.9%
Aids/Grants	\$4,249,326	\$4,940,172	16.3%
Interfund Transfers	\$8,325,145	\$8,379,782	0.7%
Constitutional Officers	\$38,275,854	\$40,541,551	5.9%
Reserves	\$59,560,704	\$82,592,370	38.7%
Total	\$310,010,770	\$331,339,247	6.9%

